Public-data File 92-1

# PRELIMINARY WATER-QUALITY SAMPLING FOR THE FAIRBANKS INTERNATIONAL AIRPORT BIOREMEDIATION PROJECT: NOVEMBER 1990 THROUGH OCTOBER 1991

By

Scott R. Ray and Jim Vohden Alaska Division of Water

Alaska Division of Geological and Geophysical Surveys

January 1992

THIS REPORT HAS NOT BEEN REVIEWED FOR TECHNICAL CONTENT (EXCEPT AS NOTED IN TEXT) OR FOR CONFORMITY TO THE EDITORIAL STANDARDS OF DGGS.

> 794 University Avenue, Suite 200 Fairbanks, Alaska 99709-3645

#### **INTRODUCTION**

The Fairbanks International Airport Bioremediation Project is a multi-agency effort to remediate a contaminated site at the airport using innovative engineering designs and enhanced biological remediation. The major agencies involved include the Alaska Department of Transportation and Public Facilities (ADOTPF), the US Army Corp of Engineers Cold Region Research Engineering Laboratory (CRREL), the US Geological Survey (USGS), the Alaska Division of Water (DOW), and the University of Alaska Fairbanks Water Research Center (WRC). This report will not discuss the details of the project, but will present the water chemistry data collected from November 1990 to September 1991.

Eleven wells were sampled during the period, although not all wells were sampled each sampling event are were all parameters measured for each well. Figure 1 shows the well locations and the bioremediation site. One well upgradient and off-site was used as a control (P-Tan). Three wells on site not directly associated with the infiltration gallery were monitored (B-1, B-2, and B-4). These wells were either up- or parallel-gradient of the infiltration gallery. The remaining wells are associated with the infiltration gallery (B-3, IG-1, IG-2, IG-3, IG-WW, DEC-1, DEC-2). At the start of the project, only wells P-Tan, B-1, B-2, and B-4 were monitored. Well B-3 was added during the spring 1991, with the remaining wells added late in the summer of 1991.

#### METHODS

### Field

All sampling was done in accordance with U.S. Environmental Protection Agency (1982) methods. Standardization of all field meters was done on a daily basis. For each well sampled there was a dedicated Teflon bailer to minimize cross-contamination of the organic constituents. Each well was fitted with a length of 3/8" Teflon tubing which remained in the well between sampling periods. Wells were purged with a peristaltic pump at approximately one gpm. Pumping was stopped when consistent conductivity and pH measurements were recorded. At this point, the Teflon tubing was removed from the well and inserted into an appropriate length of 4" diameter polyethylene bag. Teflon bailers with controlled flow bottoms were used to sample each well. The first aliquot sampled was used to measure dissolved oxygen, pH, and conductivity. Subsequently, appropriate sample bottles were filled. The Teflon tubing was reinserted into the well and the polyethylene bag was disposed of.

### Analytical

All samples were analyzed by the Alaska Division of Water, Water Quality Laboratory in Fairbanks Alaska, with the exception of volatile organic samples. Northern Testing Laboratories of Fairbanks Alaska was contracted to provide sample containers and analysis for BTEX (benzene, toluene, ethylbenzene, and xylene) by EPA method 602. Analytical methods are listed in Table 1. General data reduction procedures are described in Standard Methods (APHA, 1989).

EPA method	Description	Detection Limit
150.1	meter	
120.1	meter	
360.1	meter	0.10 mg/l
300.0	ion chromatograph	0.01 mg/l
300.0	ion chromatograph	0.02 mg/l
300.0	ion chromatograph	0.10 mg/l
418.1	infrared spectrophotometer	2.0 mg/l
AES 0029	DCP	0.03 mg/l
AES 0029	DCP	0.05 mg/l
	EPA method 150.1 120.1 360.1 300.0 300.0 300.0 418.1 AES 0029	EPA methodDescription150.1meter120.1meter360.1meter300.0ion chromatograph300.0ion chromatograph300.0ion chromatograph418.1infrared spectrophotometerAES 0029DCP

### Table 1. Analytical methods.

Table 1 (cont). Analytical methods.

Parameter	EPA method	Description	Detection Limit
Benzene	602	gas chromatograph	0.2 ug/l
Toluene	602	gas chromatograph	0.3 ug/ł
Ethyl Benzene	602	gas chromatograph	0.2 ug/l
Xylene	602	gas chromatograph	0.6 ug/l

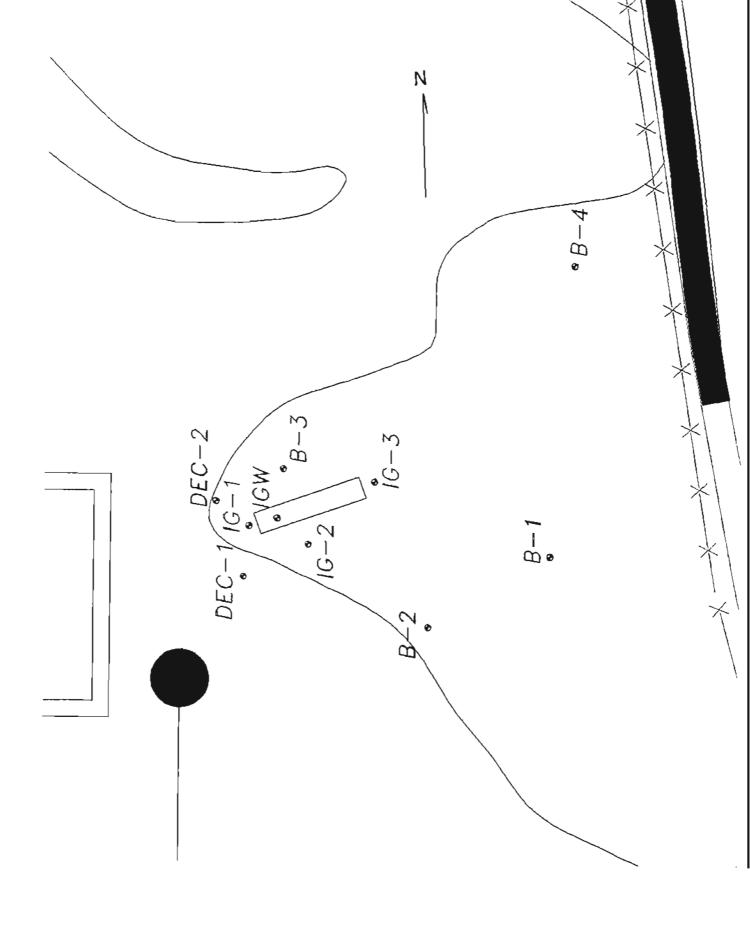


Figure 1. Well locations for the Fairbanks International Airport Bioremediation Project.

#### RESULTS

#### INORGANIC

The results from the wells are divided into three sections: wells off-site and upgradient (P-Tan); wells on-site not associated with the infiltration gallery (B-1, B-2, and B-4); and wells associated with the infiltration gallery (B-3, IG-1, IG-2, IG-3, IG-WW, DEC-1, DEC-2). Appendix A gives the results of the field parameters and inorganic analyses. Appendix B gives the results of the organic analyses.

#### Off-site/upgradlent

P-Tan is the only well that is off-site and upgradient. The average values of some selected field and inorganic parameters are summarized in Table 2. It is assumed that since this site is upgradient, it is not influenced by the bioremediation project and will serve as a control.

#### On-site/not associated with the infiltration gallery

Wells B-1, B-2 and B-4 comprise this group. The average values of some selected field and inorganic parameters for these wells are summarized in Table 2. The pH and conductivity for these wells are similar, though there are slight differences. The dissolved oxygen in well B-4 appears to be higher than the others. This may be a result of the sampling procedure at that well. This was the only well which would draw-down to the bottom of the well and would require much longer purging times than the other wells. This might of had some influence on the dissolved oxygen.

The nitrate value at well B-2 was higher than the other wells (1.72 mg/l). The high average was caused by two high values (>5 mg/l) in August and September. The source of the nitrates were from a failed pit upgradient of the well. This pit (another part of the bioremediation project) was filled with nitrate-enriched water. The average nitrate value without including those two samples was 0.65 mg/l. This is still higher than the other wells. The low iron concentration at this well reflects the nitrate concentrations. The nitrates oxidize the iron, causing it to precipitate out of solution. This is especially evident when the nitrate values were high. Although the nitrate value was low, well B-1 shows the same effect from the leaking pit on August 20 when the iron value dropped below detection.

- 5 -

Well B-1 was the only well with detectable phosphate concentrations. The average value was 0.10 mg/l, with values up to 0.31 mg/l in September.

Well	pН	Conductivity D (uS/cm)	issolved Oxygen (mg/l)	NO3 (mg/l as N)	Cl (mg/l)	Fe (mg/l)
P-Tan	7.06	611	2.2	0.02	1.25	22.8
B-1	7.04	744	2,4	0.14	4.06	23.6
B-2	6.92	805	2.6	1.72	1.96	9.3
B-4	7.15	608	3.2	0.06	2.09	32.5

Table 2. Average values for field and inorganic constituents for wells not associated with the infiltration gallery.

### Infiltration gallery

The August 20 sampling of the infiltration gallery wells was just prior to the start-up of the installation. By the September 3 sampling, nitrate values were going up and iron concentrations were falling (Figures 2 and 3). This continued until the project was shut-down for winter. The chloride value for these wells remained very constant over the period of August 20 to October 1. The wells B-3 and IG-3 had average chloride values of 1.09 and 1.16 mg/l, respectively. The remaining wells had average chloride values aranging from 1.36 mg/l at well DEC-1 to 1.53 mg/l at well IG-1. This may provide some information as to the flow direction.

### ORGANICS

Analyses for BTEX were conducted on a regular basis on samples from wells IG-1, IG-WW, DEC-1, and DEC-2. A one-time sampling of wells B-1, B-2, and B-4 was conducted during March. The results of all the analyses are given in Appendix B. Total petroleum hydrocarbon (TPH) analyses were also

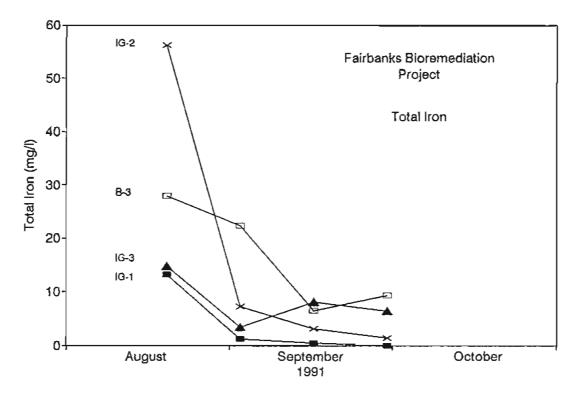


Figure 2. Plot of total iron values for infiltration gallery wells, August through October, 1991.

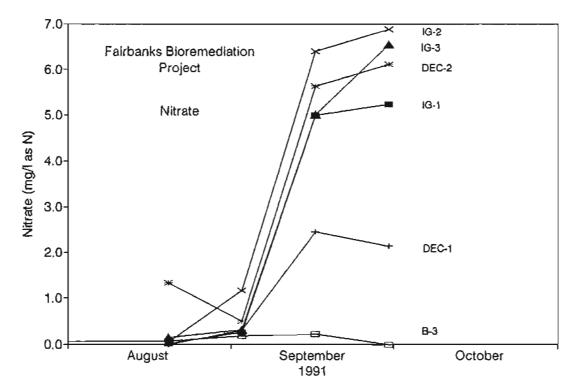


Figure 3. Plot of nitrate values for infiltration gallery wells, August through October, 1991.

conducted on the wells. With the exception of the initial sample at well B-2, well B-4 was the only well to have measurable TPH values. However by August, TPH was no longer detected at well B-4.

The results of the one-time BTEX sampling of wells B-1, B-2, and B-4 are summarized in Table 3. Both wells B-1 and B-4 are near known spill sites.

Well	Benzene	Toluene	Ethyl Benzene	Xylene
B-1	71	9.0	14	15
B-2	<dl< th=""><th><dl< th=""><th><dl< th=""><th><dl< th=""></dl<></th></dl<></th></dl<></th></dl<>	<dl< th=""><th><dl< th=""><th><dl< th=""></dl<></th></dl<></th></dl<>	<dl< th=""><th><dl< th=""></dl<></th></dl<>	<dl< th=""></dl<>
B-4	130	0.8	4.4	13

Table 3. Results of the one-time BTEX sampling. All values are in ug/l.

The only infiltration gallery area well which consistently had measurable BTEX was IG-WW (except both DEC wells about 1 ug/l benzene on the initial sampling; IG-1 had small amounts on the initial sampling and on September 23). Initial samples at IG-WW were low, however the remaining were higher and consistent. Table 4 gives the average BTEX values for IG-WW. Values below detection were assumed zero for the calculation.

Table 4. Average values of BTEX at IG-WW. All values are in ug/l.

Well	Delizene	Toluene	Ethyl Benzene	Xylene	
IG-WW	11	9.5	1.4	4.6	

### **REFERENCES CITED**

U.S. Environmental Protection Agency, 1982, Handbook For Sampling And Sample Preservation Of Water And Wastewater: U.S. Environmental Protection Agency, EPA-600/4-82-029 September 1982.

American Public Health Association, American Water Works Association, Water Pollution Control Federation, 1989, Standard Methods for the Examination of Water and Wastewater, 17th edition: APHA, AWWA, WPCF, Washington, D.C.

## APPENDIX A

# Inorganic and field parameters

		0 1	PL O		NI6		01		
Date	рН	Cond	Dis Oxy	TPH	NO3	PO <sub>4</sub>	Cl	Fe	РЪ
Well P-TAN									
15-Nov-90	7.10	653	0.9	<dl< td=""><td><dl< td=""><td><dl< td=""><td></td><td>24.8</td><td><dl< td=""></dl<></td></dl<></td></dl<></td></dl<>	<dl< td=""><td><dl< td=""><td></td><td>24.8</td><td><dl< td=""></dl<></td></dl<></td></dl<>	<dl< td=""><td></td><td>24.8</td><td><dl< td=""></dl<></td></dl<>		24.8	<dl< td=""></dl<>
13-Dec-90	7.19	564	2.7	<dl< td=""><td>0.10</td><td><dl< td=""><td></td><td>22.2</td><td><dl< td=""></dl<></td></dl<></td></dl<>	0.10	<dl< td=""><td></td><td>22.2</td><td><dl< td=""></dl<></td></dl<>		22.2	<dl< td=""></dl<>
13-Feb-91	6.84	519		<dl< td=""><td>0.01</td><td><dl< td=""><td>1.91</td><td>16.1</td><td></td></dl<></td></dl<>	0.01	<dl< td=""><td>1.91</td><td>16.1</td><td></td></dl<>	1.91	16.1	
21-Mar-91	6.97	486	2.8	<dl< td=""><td><dl< td=""><td><dl< td=""><td>1.58</td><td>28.1</td><td></td></dl<></td></dl<></td></dl<>	<dl< td=""><td><dl< td=""><td>1.58</td><td>28.1</td><td></td></dl<></td></dl<>	<dl< td=""><td>1.58</td><td>28.1</td><td></td></dl<>	1.58	28.1	
24-Apr-91	7.00	515	1.6	<dl< td=""><td>0.04</td><td><dl< td=""><td>1.58</td><td>21,2</td><td></td></dl<></td></dl<>	0.04	<dl< td=""><td>1.58</td><td>21,2</td><td></td></dl<>	1.58	21,2	
28-May-91	7.00	805	2.2	<dl< td=""><td><dl< td=""><td><dl< td=""><td>2.01</td><td>30.4</td><td></td></dl<></td></dl<></td></dl<>	<dl< td=""><td><dl< td=""><td>2.01</td><td>30.4</td><td></td></dl<></td></dl<>	<dl< td=""><td>2.01</td><td>30.4</td><td></td></dl<>	2.01	30.4	
25-Jun-91	7.07	744	3.0	<dl< td=""><td><dl< td=""><td><dl< td=""><td>0.65</td><td>23.1</td><td></td></dl<></td></dl<></td></dl<>	<dl< td=""><td><dl< td=""><td>0.65</td><td>23.1</td><td></td></dl<></td></dl<>	<dl< td=""><td>0.65</td><td>23.1</td><td></td></dl<>	0.65	23.1	
20-Aug-91	7.26	597	2,2	<dl< td=""><td><dl< td=""><td><dl< td=""><td>0.80</td><td>17.2</td><td></td></dl<></td></dl<></td></dl<>	<dl< td=""><td><dl< td=""><td>0.80</td><td>17.2</td><td></td></dl<></td></dl<>	<dl< td=""><td>0.80</td><td>17.2</td><td></td></dl<>	0.80	17.2	
17-Sep-91	7.14	619	2.1	<dl< td=""><td><dl< td=""><td><dl< td=""><td>0.21</td><td>21.8</td><td></td></dl<></td></dl<></td></dl<>	<dl< td=""><td><dl< td=""><td>0.21</td><td>21.8</td><td></td></dl<></td></dl<>	<dl< td=""><td>0.21</td><td>21.8</td><td></td></dl<>	0.21	21.8	
Well B-1									
15-Nov-90	7.04	870	1.9	2.3	0.22	<dl< td=""><td></td><td>29,2</td><td><dl< td=""></dl<></td></dl<>		29,2	<dl< td=""></dl<>
13-Dec-90	7.07	665	2.2	<dl< td=""><td>0.07</td><td><dl< td=""><td></td><td>19.3</td><td><dl< td=""></dl<></td></dl<></td></dl<>	0.07	<dl< td=""><td></td><td>19.3</td><td><dl< td=""></dl<></td></dl<>		19.3	<dl< td=""></dl<>
13-Feb-91	7.03	695		<dl< td=""><td>0.14</td><td><dl< td=""><td>5.66</td><td>22.2</td><td></td></dl<></td></dl<>	0.14	<dl< td=""><td>5.66</td><td>22.2</td><td></td></dl<>	5.66	22.2	
21-Mar-91	7.11	792	2.7	<dl< td=""><td>0.37</td><td>0.1</td><td>5.22</td><td>25.6</td><td></td></dl<>	0.37	0.1	5.22	25.6	
24-Apr-91	7.23	710	1.7	<dl< td=""><td>0.06</td><td><dl< td=""><td>4.71</td><td>30.1</td><td></td></dl<></td></dl<>	0.06	<dl< td=""><td>4.71</td><td>30.1</td><td></td></dl<>	4.71	30.1	
28-Ma <b>y-9</b> 1	7.03	848	2.8	<dl< td=""><td>0.05</td><td><dl< td=""><td>4.51</td><td>24.6</td><td></td></dl<></td></dl<>	0.05	<dl< td=""><td>4.51</td><td>24.6</td><td></td></dl<>	4.51	24.6	
25-Jun-91	6.95	720	3.5	<dl< td=""><td>0.09</td><td>0.26</td><td>2.36</td><td>31.8</td><td></td></dl<>	0.09	0.26	2.36	31.8	
20-Aug-91	6.90	670	2.3	<dl< td=""><td>0.15</td><td>0.25</td><td>2.70</td><td><dl< td=""><td></td></dl<></td></dl<>	0.15	0.25	2.70	<dl< td=""><td></td></dl<>	
17-Scp-91	7.03	724	1,7	<dl< td=""><td>0.11</td><td>0.31</td><td>3.28</td><td>29.2</td><td></td></dl<>	0.11	0.31	3.28	29.2	
Well B-2									
15-Nov-90	7.02	807	4.2	<dl< td=""><td>0.05</td><td><dl< td=""><td></td><td>14.9</td><td><dl< td=""></dl<></td></dl<></td></dl<>	0.05	<dl< td=""><td></td><td>14.9</td><td><dl< td=""></dl<></td></dl<>		14.9	<dl< td=""></dl<>
13-Dec-90	6.93	721	2.5	<dl< td=""><td>0.13</td><td><dl< td=""><td></td><td>10.5</td><td><dl< td=""></dl<></td></dl<></td></dl<>	0.13	<dl< td=""><td></td><td>10.5</td><td><dl< td=""></dl<></td></dl<>		10.5	<dl< td=""></dl<>
13-Feb-91	6.90	815		<dl< td=""><td>1.57</td><td><dl< td=""><td>2.10</td><td>6.2</td><td></td></dl<></td></dl<>	1.57	<dl< td=""><td>2.10</td><td>6.2</td><td></td></dl<>	2.10	6.2	
21-Mar-91	6.89	857	1.6	<dl< td=""><td>1.55</td><td><dl< td=""><td>2.22</td><td>6.5</td><td></td></dl<></td></dl<>	1.55	<dl< td=""><td>2.22</td><td>6.5</td><td></td></dl<>	2.22	6.5	
24-Apr-91	7.05	870	1.9	<dl< td=""><td>0.40</td><td><dl< td=""><td>0.70</td><td>19.6</td><td></td></dl<></td></dl<>	0.40	<dl< td=""><td>0.70</td><td>19.6</td><td></td></dl<>	0.70	19.6	
<b>28-May-9</b> 1	6.98	888	2.3	<dl< td=""><td>0.35</td><td><dl< td=""><td>4.48</td><td>10.4</td><td></td></dl<></td></dl<>	0.35	<dl< td=""><td>4.48</td><td>10.4</td><td></td></dl<>	4.48	10.4	
25-Jun-91	6.82	800	4.2	<dl< td=""><td>0.45</td><td><dl< td=""><td>1.51</td><td>12.4</td><td></td></dl<></td></dl<>	0.45	<dl< td=""><td>1.51</td><td>12.4</td><td></td></dl<>	1.51	12.4	
20-Aug-91	6.92	755	1.9	<dl< td=""><td>5.39</td><td><dl< td=""><td>1.39</td><td>1.3</td><td>244</td></dl<></td></dl<>	5.39	<dl< td=""><td>1.39</td><td>1.3</td><td>244</td></dl<>	1.39	1.3	244
17-Sep-91	6.81	730	2.3	<dl< td=""><td>5.55</td><td><dl< td=""><td>1.30</td><td>1.9</td><td></td></dl<></td></dl<>	5.55	<dl< td=""><td>1.30</td><td>1.9</td><td></td></dl<>	1.30	1.9	

All units are mg/l except:

pH - pH units Conductivity - uS/cm

# APPENDIX A (cont)

Date	рН	Cond	Dis Oxy	TPH	NO3	PO4	Cl×,	Fe	РЪ
Well B-3						-			
15-Nov-90								-~-	
13-Dec-90							<b></b>		
13-Feb-91									
21-Mar-91	6.85	1161	2.0	<dl< td=""><td>0.05</td><td><dl< td=""><td>0.96</td><td>62.1</td><td></td></dl<></td></dl<>	0.05	<dl< td=""><td>0.96</td><td>62.1</td><td></td></dl<>	0.96	62.1	
24-Apr-91	7.05	1095	1.1	<dl< td=""><td>0.07</td><td><dl< td=""><td>0.85</td><td>85.9</td><td></td></dl<></td></dl<>	0.07	<dl< td=""><td>0.85</td><td>85.9</td><td></td></dl<>	0.85	85.9	
28-May-91	6.85	1058	2.4	<dl< td=""><td>0.05</td><td><dl< td=""><td>0.87</td><td>48.6</td><td></td></dl<></td></dl<>	0.05	<dl< td=""><td>0.87</td><td>48.6</td><td></td></dl<>	0.87	48.6	
25-Jun-91	6.91	810	4.1	<dl< td=""><td>0.04</td><td><dl< td=""><td>4.78</td><td>56.5</td><td></td></dl<></td></dl<>	0.04	<dl< td=""><td>4.78</td><td>56.5</td><td></td></dl<>	4.78	56.5	
20-Aug-91	7.00	826	2.2	<dl< td=""><td>0.07</td><td><dl< td=""><td>1.10</td><td>28.0</td><td></td></dl<></td></dl<>	0.07	<dl< td=""><td>1.10</td><td>28.0</td><td></td></dl<>	1.10	28.0	
03-Sep-91				<dl< td=""><td>0.18</td><td><dl< td=""><td>0.84</td><td>22.4</td><td></td></dl<></td></dl<>	0.18	<dl< td=""><td>0.84</td><td>22.4</td><td></td></dl<>	0.84	22.4	
17-Sep-91	7.0 <b>7</b>	483	2,4	<dl< td=""><td>0.23</td><td><dl< td=""><td>1.49</td><td>6.6</td><td></td></dl<></td></dl<>	0.23	<dl< td=""><td>1.49</td><td>6.6</td><td></td></dl<>	1.49	6.6	
01-Oct-91	•	•		<dl< td=""><td><dl< td=""><td><dl< td=""><td>0.91</td><td>9.4</td><td></td></dl<></td></dl<></td></dl<>	<dl< td=""><td><dl< td=""><td>0.91</td><td>9.4</td><td></td></dl<></td></dl<>	<dl< td=""><td>0.91</td><td>9.4</td><td></td></dl<>	0.91	9.4	
Well B-4									
15-Nov-90	6.95	828	2.3	17	<dl< td=""><td><dl< td=""><td></td><td>36.2</td><td><dl< td=""></dl<></td></dl<></td></dl<>	<dl< td=""><td></td><td>36.2</td><td><dl< td=""></dl<></td></dl<>		36.2	<dl< td=""></dl<>
13-Dec-90	7.05	681	2.8	7.6	0.14	<dl< td=""><td></td><td>38.4</td><td><dl< td=""></dl<></td></dl<>		38.4	<dl< td=""></dl<>
13-Feb-91	7.02	673		6.6	<dl< td=""><td><dl< td=""><td>4.04</td><td>68.4</td><td></td></dl<></td></dl<>	<dl< td=""><td>4.04</td><td>68.4</td><td></td></dl<>	4.04	68.4	
21-Mar-91	6.88	619	2.4	2.0	<dl< td=""><td><dl< td=""><td>3.61</td><td>33,3</td><td></td></dl<></td></dl<>	<dl< td=""><td>3.61</td><td>33,3</td><td></td></dl<>	3.61	33,3	
24-Apr-91	7.50	319	2.6	2.2	0.05	<dl< td=""><td>1.07</td><td>15.8</td><td>•</td></dl<>	1.07	15.8	•
28-May-91	7.15	599	3.7	2.3	<dl< td=""><td><dl< td=""><td>1.60</td><td>22.8</td><td></td></dl<></td></dl<>	<dl< td=""><td>1.60</td><td>22.8</td><td></td></dl<>	1.60	22.8	
25-Jun-91	7.02	538	5.2	2.4	<dl< td=""><td><dl< td=""><td>0.98</td><td>18.5</td><td></td></dl<></td></dl<>	<dl< td=""><td>0.98</td><td>18.5</td><td></td></dl<>	0.98	18.5	
20-Aug-91	7.35	622	3.9	<dl< td=""><td>0.15</td><td><dl< td=""><td>1.59</td><td>31.7</td><td></td></dl<></td></dl<>	0.15	<dl< td=""><td>1.59</td><td>31.7</td><td></td></dl<>	1.59	31.7	
17-Sep-91	7.39	597	2.4	<dl< td=""><td>0.16</td><td><dl< td=""><td>1.77</td><td>27.3</td><td></td></dl<></td></dl<>	0.16	<dl< td=""><td>1.77</td><td>27.3</td><td></td></dl<>	1.77	27.3	
Well IG-1									
20-Aug-91	7.24	511	2.1	<dl< td=""><td>0.02</td><td><dl< td=""><td>1.64</td><td>13.3</td><td></td></dl<></td></dl<>	0.02	<dl< td=""><td>1.64</td><td>13.3</td><td></td></dl<>	1.64	13.3	
26-Aug-91									~~-
03-Sep-91		~~~		<dl< td=""><td>0.26</td><td><dl< td=""><td>1.69</td><td>1,3</td><td></td></dl<></td></dl<>	0.26	<dl< td=""><td>1.69</td><td>1,3</td><td></td></dl<>	1.69	1,3	
10-Sep-91									
17-Sep-91				<dl< td=""><td>5.00</td><td><dl< td=""><td>1.70</td><td>0.53</td><td></td></dl<></td></dl<>	5.00	<dl< td=""><td>1.70</td><td>0.53</td><td></td></dl<>	1.70	0.53	
23-Sep-91				***					·
01-Oct-91				<dl< td=""><td>5.24</td><td><dl< td=""><td>1.08</td><td>0.02</td><td></td></dl<></td></dl<>	5.24	<dl< td=""><td>1.08</td><td>0.02</td><td></td></dl<>	1.08	0.02	
07-Oct-91									

All units are mg/l except:

pH - pH units Conductivity - uS/cm

# APPENDIX A (cont)

Date	рН	Cond	Dis Oxy	ТРН	NO3	PO <sub>4</sub>	Cl	Fe	Pb
Well IG-2									
20-Aug-91	7.00	839	3.0	<dl< td=""><td>0.05</td><td><dl< td=""><td>1.13</td><td>56.2</td><td></td></dl<></td></dl<>	0.05	<dl< td=""><td>1.13</td><td>56.2</td><td></td></dl<>	1.13	56.2	
03-Sep-91				<dl< td=""><td>1.17</td><td><dl< td=""><td>1.60</td><td>73</td><td></td></dl<></td></dl<>	1.17	<dl< td=""><td>1.60</td><td>73</td><td></td></dl<>	1.60	73	
17-Sep-91	7.31	483	4.8	<dl< td=""><td>6.40</td><td><dl< td=""><td>1.91</td><td>3.2</td><td></td></dl<></td></dl<>	6.40	<dl< td=""><td>1.91</td><td>3.2</td><td></td></dl<>	1.91	3.2	
01-Oct-91				<dl< td=""><td>6.88</td><td><dl< td=""><td>0.96</td><td>1.5</td><td></td></dl<></td></dl<>	6.88	<dl< td=""><td>0.96</td><td>1.5</td><td></td></dl<>	0.96	1.5	
Well IG-3									
20-Aug-91	6.84	851	2.2	<dl< td=""><td>0.15</td><td><dl< td=""><td>0.65</td><td>14.8</td><td></td></dl<></td></dl<>	0.15	<dl< td=""><td>0.65</td><td>14.8</td><td></td></dl<>	0.65	14.8	
03-Sep-91				<dl< td=""><td>0.32</td><td><dl< td=""><td>1.63</td><td>3.5</td><td></td></dl<></td></dl<>	0.32	<dl< td=""><td>1.63</td><td>3.5</td><td></td></dl<>	1.63	3.5	
17-Sep-91	7.12	479	2.5	<dl< td=""><td>5.01</td><td><dl< td=""><td>1.41</td><td>8.2</td><td></td></dl<></td></dl<>	5.01	<dl< td=""><td>1.41</td><td>8.2</td><td></td></dl<>	1.41	8.2	
01-Oct-91				<dl< td=""><td>6.55</td><td><dl< td=""><td>0.95</td><td>6,5</td><td></td></dl<></td></dl<>	6.55	<dl< td=""><td>0.95</td><td>6,5</td><td></td></dl<>	0.95	6,5	
Well IG-WW									
20-Aug-91									
26-Aug-91									
03-Sep-91									
10-Sep-91									
17-Sep-91									
23-Sep-91									
01-Oct-91							•••		

All units are mg/l except:

pH - pH units Conductivity - uS/cm

## APPENDIX A (cout)

Date	pH	Cond	Dis Oxy	TPH	NO <sub>3</sub>	PO <sub>4</sub>	Cl	Fe N	103-NTL
Well DEC-1									
20-Aug-91	6.83	695		<dl< td=""><td><dl< td=""><td><dl< td=""><td>1.13</td><td></td><td><dl< td=""></dl<></td></dl<></td></dl<></td></dl<>	<dl< td=""><td><dl< td=""><td>1.13</td><td></td><td><dl< td=""></dl<></td></dl<></td></dl<>	<dl< td=""><td>1.13</td><td></td><td><dl< td=""></dl<></td></dl<>	1.13		<dl< td=""></dl<>
26-Aug-91									0.05
03-Sep-91				<dl< td=""><td>0.31</td><td><dl< td=""><td>1.53</td><td></td><td>0.43</td></dl<></td></dl<>	0.31	<dl< td=""><td>1.53</td><td></td><td>0.43</td></dl<>	1.53		0.43
10-Sep-91									2.10
17-Sep-91	7,09	422		<dl< td=""><td>2.46</td><td><dl< td=""><td>1.65</td><td></td><td>3.83</td></dl<></td></dl<>	2.46	<dl< td=""><td>1.65</td><td></td><td>3.83</td></dl<>	1.65		3.83
23-Sep-91			~**						7.30
01-Oct-91				<dl< td=""><td>2.15</td><td><dl< td=""><td>1.14</td><td>2.1</td><td>2.10</td></dl<></td></dl<>	2.15	<dl< td=""><td>1.14</td><td>2.1</td><td>2.10</td></dl<>	1.14	2.1	2.10
07-Oct-91	•••								0.80
Well DEC-2									
20-Aug-91	6.90	635		<dl< td=""><td>1.34</td><td><dl< td=""><td>1.36</td><td></td><td>1.38</td></dl<></td></dl<>	1.34	<dl< td=""><td>1.36</td><td></td><td>1.38</td></dl<>	1.36		1.38
26-Aug-91									0.28
03-Sep-91				<dl< td=""><td>0.51</td><td><dl< td=""><td>1.69</td><td></td><td>0.45</td></dl<></td></dl<>	0.51	<dl< td=""><td>1.69</td><td></td><td>0.45</td></dl<>	1.69		0.45
10-Sep-91									4.10
17-Sep-91				<dl< td=""><td>5.64</td><td><dl< td=""><td>1.75</td><td></td><td>7.08</td></dl<></td></dl<>	5.64	<dl< td=""><td>1.75</td><td></td><td>7.08</td></dl<>	1.75		7.08
23-Sep-91									7.85
01-Oct-91				<dl< td=""><td>6.11</td><td><dl< td=""><td>1.13</td><td>0.03</td><td>6.78</td></dl<></td></dl<>	6.11	<dl< td=""><td>1.13</td><td>0.03</td><td>6.78</td></dl<>	1.13	0.03	6.78
07-Oct-91									6.50

All units are mg/l except:

pH - pH units Conductivity - uS/cm

NO3-NTL: Nitrate sample analyzed by Northern Testing Laboratory - Fairbanks, Alaska

## APPENDIX B

# Organic parameters

all values in ug/l	Deres	<b>Taba</b>	Dahadhaanaa	Viller
Date	Benzene	Toluene	Ethylbenzene	Xylene
Well B-1				
21-Mar-91	71	9.0	14	15
Well B-2				
21-Mar-91	<dl< td=""><td><dl< td=""><td><dl< td=""><td><dl< td=""></dl<></td></dl<></td></dl<></td></dl<>	<dl< td=""><td><dl< td=""><td><dl< td=""></dl<></td></dl<></td></dl<>	<dl< td=""><td><dl< td=""></dl<></td></dl<>	<dl< td=""></dl<>
Well B-4				
21-Mar-91	130	0.8	4.4	13
Well IG-1				
20-Aug-91 26-Aug-91 03-Sep-91 10-Sep-91 17-Sep-91 23-Sep-91 01-Oct-91 07-Oct-91	0.8 <dl <dl <dl <dl <dl <dl <dl <dl< td=""><td>0.5 <dl <dl <dl 0.3 <dl <dl< td=""><td>0.3 <dl <dl <dl <dl 0.3 <dl <dl< td=""><td>2.1 <dl <dl <dl 2DL 1.7 <dl <dl <dl< td=""></dl<></dl </dl </dl </dl </dl </td></dl<></dl </dl </dl </dl </dl </td></dl<></dl </dl </dl </dl </td></dl<></dl </dl </dl </dl </dl </dl </dl 	0.5 <dl <dl <dl 0.3 <dl <dl< td=""><td>0.3 <dl <dl <dl <dl 0.3 <dl <dl< td=""><td>2.1 <dl <dl <dl 2DL 1.7 <dl <dl <dl< td=""></dl<></dl </dl </dl </dl </dl </td></dl<></dl </dl </dl </dl </dl </td></dl<></dl </dl </dl </dl 	0.3 <dl <dl <dl <dl 0.3 <dl <dl< td=""><td>2.1 <dl <dl <dl 2DL 1.7 <dl <dl <dl< td=""></dl<></dl </dl </dl </dl </dl </td></dl<></dl </dl </dl </dl </dl 	2.1 <dl <dl <dl 2DL 1.7 <dl <dl <dl< td=""></dl<></dl </dl </dl </dl </dl 
Well IG-WW				
26-Aug-91 03-Sep-91 10-Sep-91 17-Sep-91 23-Sep-91 01-Oct-91	12 6.7 15 10 13 9.8	<dl 1.5 15 17 15 8.2</dl 	<dl <dl 1.5 2.0 2.4 2.2</dl </dl 	< DL 0.7 5.7 6.5 8.3 6.5
Well DEC-1				
20-Aug-91 03-Sep-91 17-Sep-91 01-Oct-91	1.0 <dl <dl <dl< td=""><td><dl <dl <dl <dl< td=""><td><dl <dl <dl <dl< td=""><td><dl <dl <dl <dl< td=""></dl<></dl </dl </dl </td></dl<></dl </dl </dl </td></dl<></dl </dl </dl </td></dl<></dl </dl 	<dl <dl <dl <dl< td=""><td><dl <dl <dl <dl< td=""><td><dl <dl <dl <dl< td=""></dl<></dl </dl </dl </td></dl<></dl </dl </dl </td></dl<></dl </dl </dl 	<dl <dl <dl <dl< td=""><td><dl <dl <dl <dl< td=""></dl<></dl </dl </dl </td></dl<></dl </dl </dl 	<dl <dl <dl <dl< td=""></dl<></dl </dl </dl 

# APPENDIX B (cont)

# Organic parameters

Date	Benzene	Toluene	Ethylbenzene	Xylene	
Well DEC-2					
20-Aug-91	0.9	<dl< td=""><td><dl< td=""><td><dl< td=""><td></td></dl<></td></dl<></td></dl<>	<dl< td=""><td><dl< td=""><td></td></dl<></td></dl<>	<dl< td=""><td></td></dl<>	
03-Sep-91	<dl< td=""><td><dl< td=""><td><dl< td=""><td><dl< td=""><td></td></dl<></td></dl<></td></dl<></td></dl<>	<dl< td=""><td><dl< td=""><td><dl< td=""><td></td></dl<></td></dl<></td></dl<>	<dl< td=""><td><dl< td=""><td></td></dl<></td></dl<>	<dl< td=""><td></td></dl<>	
17-Sep-91	<dl< td=""><td><dl< td=""><td><dl< td=""><td><dl< td=""><td></td></dl<></td></dl<></td></dl<></td></dl<>	<dl< td=""><td><dl< td=""><td><dl< td=""><td></td></dl<></td></dl<></td></dl<>	<dl< td=""><td><dl< td=""><td></td></dl<></td></dl<>	<dl< td=""><td></td></dl<>	
01-Oct-91	<dl< td=""><td><dl< td=""><td><dl< td=""><td><dl< td=""><td></td></dl<></td></dl<></td></dl<></td></dl<>	<dl< td=""><td><dl< td=""><td><dl< td=""><td></td></dl<></td></dl<></td></dl<>	<dl< td=""><td><dl< td=""><td></td></dl<></td></dl<>	<dl< td=""><td></td></dl<>	