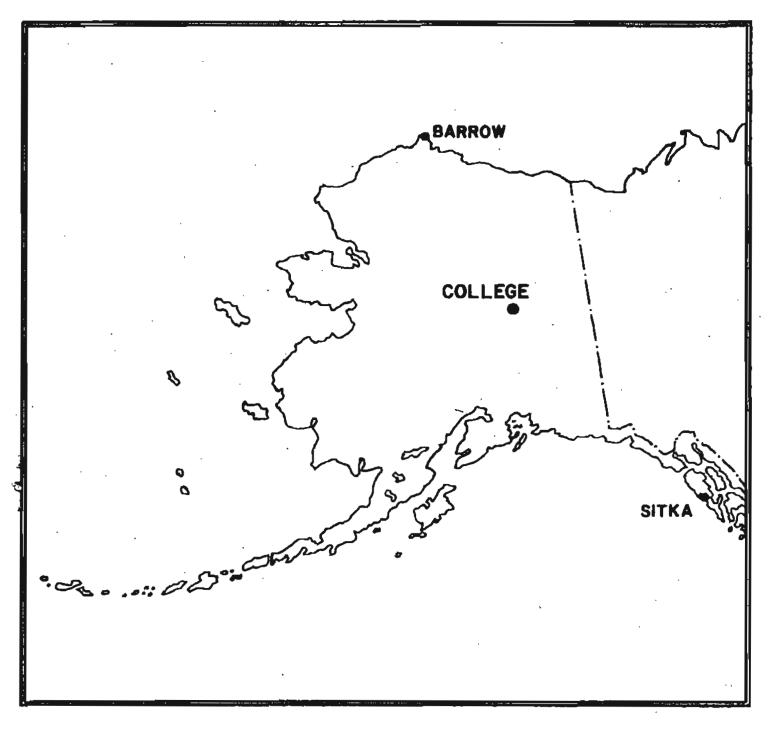
## UNITED STATES DEPARTMENT OF THE INTERIOR GEOLOGICAL SURVEY

# PRELIMINARY GEOMAGNETIC DATA COLLEGE OBSERVATORY FAIRBANKS, ALASKA

APRIL 1985

OPEN FILE REPORT 85-0300D



THIS REPORT WAS PREPARED UNDER THE DIRECTION OF JOHN B. TOWNSHEND, CHIEF OF THE COLLEGE OBSERVATORY, WITH THE ASSISTANCE OF THE OBSERVATORY STAFF MEMBERS: J.E. PAPP, E.A. SAUTER, L.Y. TORRENCE, P.A. FRANKLIN AND IN COOPERATION WITH THE GEOPHYSICAL INSTITUTE OF THE UNIVERSITY OF ALASKA. THE COLLEGE OBSERVATORY IS A PART OF THE BRANCH OF GLOBAL SEISMOLOGY AND GEOMAGNETISM OF THE U.S. GEOLOGICAL SURVEY.

Explanation of Data and Reports

Magnetic Activity Report

Outstanding Magnetic Effects

Principal Magnetic Storms

Preliminary Calibration Data and Monthly Mean Absolute Values

Magnetogram Hourly Scalings

Sample Format for Normal and Storm Magnetograms

Normal Magnetograms

Storm Magnetograms (When Normal is too disturbed to read)

#### COLLEGE OBSERVATORY PRELIMINARY GEOMAGNETIC DATA

#### EXPLANATION OF DATA AND REPORTS

#### INTRODUCTION

The preliminary geomagnetic data included here is made available to scientific personnel and organizations we part of a cooperative effort and on a data exchange basis because of the early need by some users. To avoid delay, all of the data is copied from original forms processed at the observatory; therefore it should be regarded as preliminary. Inquiries about this report or about the College Observatory should be addressed to:

Chief, College Observatory U.S. Geological Survey 800 Yukon Drive Fairbanks, Alaska 99701

Requests for copies of the magnetograms except for the ourrent month should be addressed to:

World Data Center A NOAA D63, 325 Broadway Boulder, Colorado 80303

#### GEOMAGNETIC DATA

Normal, Storm and Rapid Run magnetograms and appropriate calibration data are processed daily at the observatory and are available for analysis or copying. Also available, are mean hourly scalings, K-Indices, selected magnetic phenomena reports and on a real-time basis are recordings from a 3-compoment fluxgate magnetometer and F-component proton magnetometer.

ingretic Activity

The K-Index: The K-Index is a logarithmic measurement of the range of the most disturbed component (D or H) of the geomegnetic field for eight intervals beginning 0000-0300, 0300-0600...2100-2400 UT. It is a measure of the difference between the highest and lowest deviation from a smooth curve to be expected for a component on a

magnetically quiet day, within a three hour interval.

The Equivalent Daily Amplitude, AK: The K-Index
is converted into an equivalent range, ak, which is near the center of the limiting gamma ranges for a given K. The average of the eight values is called equivalent daily amplitude AK. The unit 10y has been chosen so as not to give the illusion of an accuracy not justified.

The schedule for converting gamme range to K, and E to mk is as follows:

Conce Range	K - Index	ø.k
0 < 25	0	7
23 < 50	1	3
50 < 100	2	7
100 < 200	3	15
200 < 350	4	27
350 < 600	5	48
600 < 1000	6	80
1000 < 1650	7	140
1650 < 2500	8	240
2500+	9	400 (101)

The Magnetic Daily Character Figure, C: To each Universal day a character is assigned on the basis C=O, if it is quiet; C=1, if it is moderately disturbed: C-2, if it is greatly disturbed. The method used to essign characters at the College Chaervatory is based on AK as follows:

AK	Range ~ 11		C
0	~11		₫
11	<b>≈</b> 50		1
50			2

Routine assignment of C was discontinued at College on January 1, 1976.

#### DESERVATORY LOCATION

The College Observatory, operated by the U.S. Geological Survey, is located at the University of Alasks, Fairbanks, Alaska. It is near the Auroral Zone and the northern limit of the world's greatest earthquake belt, the circum-Pacific Selemin belt. Although the observatory's basic operation is in geomagnetism and seismology, it cooperates with other scientists and organizations in areas where the facility and personnel can be of service.

The observatory is one of three operated by the USGS in Alaska. The others are located at Barrow and Sitka.

The position of the observatory site is: Geographic latitude......64051.6'N Ocographic longitude.....1470 50.2'W Geomagnetic latitude.....+64.69 Geomagnetic longitude....+256.50 Elevation ..... 200 meters

Selected Phenomena & Outstanding Magnetic Effects
Prior to January 1, 1976, the Normal and Rapid
Run records were reviewed at the observatory for selected magnetic phenomena and the events identified were forwarded to the IUGG Commission on Magnetic Variations and Disturbances. This was discontinued on January 1, 1976, but a report on Outstanding Magnetic Effects is prepared monthly for this report.

Principal Magnetic Storms
Gradual and sudden commencement magnetic disturbances with at least one K-Index of 5 or greater, which are believed to be part of a world-wide disturbance, are classified as principal magnetic storms. The time of the storm beginning and ending; direction and amplitude of sudden commencements; period of maximum sotivity; and storm range are reported. Monthly reports of these data are formarded to the World Data Center A in Boulder, Colorado.

Magnetogram Rourly Scalings
Magnetogram hourly scalings are averages for successive periods of one hour for the D, H and Z elements. The Value in the column headed "Ol" is the average for the hour beginning 0000 and ending 0100. Note that the values on the scaling sheets are in tenths of mm with the decimal point omitted. The user of these scalings should keep in mind that the tabular values are hourly means and if he is interested in the detailed morphology of the magnetic field, he should refer directly to the magnetograms.

Magnetograms

The normal magnetograms in this report are reproduced at about one-third the size of the originals. Preliminary base-line values and scale values adopted for use with the original magnetograms are included. For days when the magnetic field is too disturbed for the Normal magnetogram to be readable, Storm magnetograms are reproduced.

Absolutes, Base-lines and Scale Values To determine the absolute value of the magnetic field from the hourly means or from point scalings the following equations should be used:

D=Bp+d-Sp; H=BH+h-SH; Z=Bp+z+Sp where D, H and Z are absolute values; B<sub>D</sub>, B<sub>H</sub> and B<sub>Z</sub> are base-line values;
S<sub>D</sub>, S<sub>H</sub> and S<sub>Z</sub> are scale values;
and d, h and z are scalings in millimeters. HOAA FORM 76-133 HATHONAL OCEANIC AND ATMOSPHERIC ADMINISTRATION

#### OBSERVATORY

#### COLLEGE, ALASKA

MAGNETIC ACTIVITY

(Greenwich civil time, counted from midnight to midnight)

MONTH AND YEAR
APRIL 1985

					K-11	DICE	\$				TIME SCALE ON
DATE	60-00	99-00	80-80	21-12	1215	18-18	16-21	21-24	\$UM	AK	MAGNETOGRAMS 20 mm/hr
1 2 3 4 5	1 2 3 2 2	2 3 3 3 2	4 4 2 5 1	4 4 5 5 4	6 3 3 4 3	6 4 3 5 0	4 4 4 3 1	2 2 2 2 1	29 26 25 29 14	32 19 19 27 08	SUDDEN COMMENCEMENTS d h m
6 7 B 9	0 1 1 3 0	1 0 4 2	1 5 1 7 3	3 4 7 6	2 2 3 6 5	0 1 1 7 4	2 1 3 2 1	1 0 4 1 2	10 15 17 37 23	05 12 12 69 23	
11 12 13 14	3 1 0 3 1	3 1 1 4 1.	1 0 0 3 0	3 1 3 4 2	3 0 0 4 1	2 0 1 2 0	1 1 1 0	0 5 0 1	17 04 08 21 05	10 02 04 15 02	
16 17 18 19 20	2 1 1 2 3	1 0 0 3 5	1 0 5 6	5 0 1 5 4	5 0 1 5 3	1 0 0 5 4	1 0 0 5 5	2 0 0 4 4	18 02 03 34 . 34	15 01 01 36 36	POSSIBLE SOLAR-FLARE EFFECTS BASED ON INSPECTION OF GRAMS ALONE (WITHOUT REFERENCE TO DATA
21 22 23 24 25	53233	5 2 2 4 3	8 5 4 6 4	5 5 4 5 6	6 3 3 4 5	6 3 4 2 2	6 2 2 2 2	3 2 2 2 2	44 25 23 28 27	80 20 16 27 26	FROM OTHER SOURCES)  BEGIN ENO
26 27 28 29 30	4 4 5 3 1	5 4 4 5 0	6 6 7 4 0	6 6 7 1 4	2 5 6 3 8	36434	3 3 2 1 4	3 3 2 0 3	32 37 37 20 24	36 47 60 16 42	

K SCALE USED:	D	н	Z	
LOWER LIMIT FOR K = 9	675.7	322.2		(rbuth)
CURRENT SCALE VALUE	3.72	7.83		( <b>7</b> /mm)
LOWER LIMIT FOR K = 9	2510	2520		(to neasest 107)

SCALINGS AND COMPUTATIONS HAVE BEEN CHECKED.

APPROVED JOHN B. TOWNSHEND, CHIEF, COLLEGE OBSERVATORY

#### OUTSTANDING MAGNETIC EFFECTS

OBSERVATORY
COLLEGE, ALASKA
MONTH
APRIL
1985

DATE	TIME	NATURE OF	DEMARKS
DATE	U.T.	PHENOMENON 1	REMARKS
05	22XX	pc4	
06	13XX	pc4	
15	0 <b>7XX</b>	pi2	
17	09XX	p12	
30	0923	ssc*	
		· .	
			·
IDENTI	FIED BY:	JEP	VERIFIED BY:

<sup>1.</sup> NATURE OF PHENOMENON: ssc, ssc\*, si, si\*, b, bp, bs, bps, pcl, pc2 - - - pc5, pg, pi l, pi 2, sfe.

NOAA FORM 86-500 (11/73)

Data from Individual Observatories:

PRINCIPAL MAGNETIC STORMS

WDG-A POR SOLAN-TIDMESTRIAL PHYSICA ENVIRONMENTAL DATA SERVICE, NDAA BOULDER, EOLORADO ROSOS U.S.A.

COLLEGE OBSERVATORY, COLLEGE, ALASKA
APRIL 19 85

22 80 Ħ UT End day hr 21 29 9 22 8 510 1340 1590 760 **Z**(3) Ranges H(Y)1770 2380 2100 1750 320 296 161 272 × ₩ ~ ₩ ~ - index K - period) 9 Max. 3 hr 4, (3 hr 4 ř ŝ  $\sim$ 5 day 30 21 28 8 -35 : (X)**Z** - amplitudes Polar Ever  $\Re(\lambda)$ +53 : 0(,) SC 7 : x. ∵. type Commencement hr **min** · (UT) 0923 19xx 00xx 19xxday 30 8 19 25 George . 64.6 N lat. Obe. EASA ဝ္ပ

		ROPHAL MADRETOG	RAPE		
	YER	i (or		CALIBU	ation
200°CULNI	FROM	10	SCALE \	VALUE	BASELINE
	0000 U.T. 4-1-85	2400 U.T. 4-30-85	1.0 mm	3.7 × /mm	27° 16.8 E
D		<u> </u>	-		· .
	1				(0 ( 1 0 )
	0000 U.T., 4-1-85 0000 U.T., 4-21-85	2400 U.T. 4-20-85	7.8	8/mm	126688
H	0000 0.1, 4-21-83	24000.7., 4-30-85		_	186138
	0000 U.T. 4-1-85	2400 U.T. 4-12-85 2400 U.T. 4-30-85	7.6	8/mm	551818
Z	0000 U.T. 4-13-85	2400 U.T. 4-30-85	"		55176 8
					·•
		STORM MADRETUGA	APE		-
	PZF	īco		CALTERA	Lion .
CONTROLL	FROM	70	SCAIR V	VALUE	BASELLTE
	0000 U.T., 4-1-85	2400 U.T. 4-30-85	7.9/mm	29,5 8/mm	23° 47.2 E
D					
•					
	Acco (157 // 4 Ac	000000		0 4/-	1474.2
	0000 U.T., 4-1-85 .	2400 U.T., 4-30-85	43.	8 8/mm	107008
8				_	
					<b>,</b>
	0000 U.T. 4-1-85	2400 U.T., 4-30-85	482	2 8/mm	541108
Z					
				-	
		RAPID RUI MAGNET	OGRAPH		-
	PEA	1700		CALITRA	WITOR .
COPCIAIN.	FROM	70			AVINE
ם	,				
•					
Ħ		<del>                                     </del>			
		<del> </del>			
			<del></del>		
2			_		
4					
	,				
		MONTHLY MEAN ABSOLUTE	VALUES*		
	D	Ħ			z
	27° 40.5 E	12906	8	55	340 8
P COMP	UTED FROM TEN QUIDETEST DAYS USED:  APR			12 , 13 ,	15, 17, 18

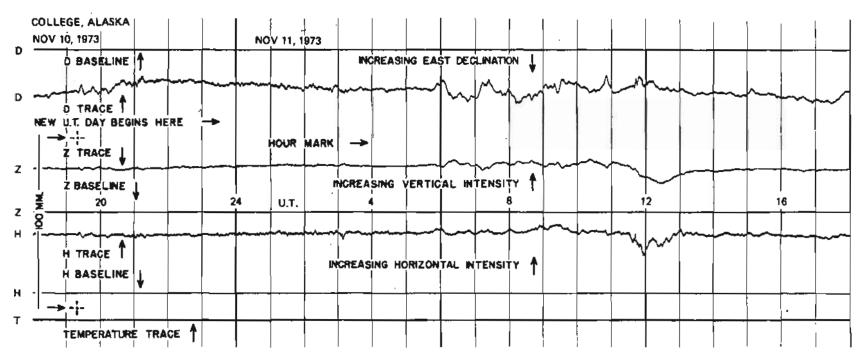
	Ĭ	Pare Chilipade					1												]	1	m.i. Monthest & reffeten	1 1 1 1 1 1 1 1 1 1 1 1 1 1 1 1 1 1 1	1 I	**************************************	¥7 =04	126
_									Í	201	CVERSA!	MAGNETOGRAM MOURLT MALING ROPVERSAL TIME)	714	_							Ì		_			
		Value Prints	Value i nie in rondho of mp., mod doce dwerdye i for dweren olden pool. Meindego coorecciono di neo doca applica. Registivo nalues nap la	1	14	d. Kepet	100	<b>X</b> - I	an ar	1	***	s benn beginning se middight, Haar Of at benn der ( <u>1998</u> N.T.) in hear <u>OR.</u> minus ofgen aboms.	10 mag	geo.	1 B	Et 3	8    	<u>.</u>	1	_ = jveryal	į		8	\$	<b>§</b>	_
v	0-15	• /d	8	2	Z	8	*	i i	8	8	•	11.	7	=	2	٤	=	t	•	•	£	=	:	#	2	3
		• 500	9610	179	767	202	68/	787	88)	1321	173 4	400 2	26.3	1801	30/	//9	8	404	278	239	213	176	7.3	192	1926	6203
		E61 m	3 197	217	193	197	239	750	30	248	122	न् ०६८	147 m	272	3 253	3/4	373	353	398	3	Ŕ	203	100	117	335	5847
		m 207	7 193	213	227	209	G	293	240	195	702	207 2	۽ احد	00 273	3 25%	17	184	296	795	द्भ	16)	29	173	8	193	5245
$\Box$	]	130%	X 203	207	íΩ	213	267	327	259	FOR	4055	332 3	330	264	4 248	3 293	333	346	335	279	Q <sub>1</sub>	37.5	-1	7	77707	5976
		\$ 200	705 8	277	200	398	737	523	223	213	573	261 2	• 666	940	188	75.5	273	283	ğ	307	293	263	133	2 2	197	5000
		# (93	203	2/2	724	234	338	231	130	237	270 1	241 2	240	= 248	252	264	180	297	307	310	299	253	207	/97	788/	5863
		187 o	7 /90	197	216	217	207	215	8/2	120	175	700	0 LHT	982 0	552 6		257 278	5	8	263	280	767	247	220	207	5516
		66/ m	86/	/97	273	3/8	2/9	249	233	215	236 2	247 2	360 0	45C 00	7 262	283		287 264	304	373	131	217	223	219	(63)	5724
		02/00	177	177	179	125	8//	205	147	169	136	33 * 3		375 00	3/9	1697	-	462 605	244	286	283	221	220	2/3	2/3 6	6489
		112 01	704	207	207	193	66/	%	203	340	341	662 09	-	065 01	3/5	326	34/	302	303	366	283	277	243	2/9	277	5798
		16/ "	167	154	121	157	173	249	232	230	5 Eht	297 12		11 282	2 238	229	73%	382	1261	985	160	27.5	257	233	218	5540
		12 200	П	202	212	סבר	129	727	223	229	23/ 2	259 2	341	12 249	9 251	263	272	764	278	285	273	253	348	737	223	5752
]		10 209	9 208	212	216	217	226	229	223	223	138 2	254 2	263	11 253	250	254	_	269 307	310	307	298	300	178	207	187	5938
		18/ 01	168	(22	123	115	784	66/	176	45c		240 3	1 0/FE	11 340	0 379	321	3/3	307	306	312	290	268	346	228	218	5924
		18 202	2 /90	198	207	217	222	205	228	217	229	230 2	345	: 243	3 243	3 253	270	285	290	297	3	264	243	328	96/	6113
		18/	2 /90	187	201	206	230	267	100	236	217	211 2	1962	10 34H	1 325	- 262	283	296	290	289	263	262	240	69/	180	5073
		17 /69	6 /87	/99	207	216	328	226	124	2/9	232	252 2	240	7 230	237	1251	279	3/2	314	311	288	255	223	/97	179	5675
		121	181	193	/96/	213	222	226			223 2	228 2		253		: 253	_	300	301	299	272	263	233	216	197	56.56
		19 173	181	175	60	60/	142	172	146	368	/37	206 2	280	18 38H	¥ 297*	* 329	$\rightarrow$	624 724*	529	258	737	160	154	181	651	6913
		no 157	7 (120	84	52	144	18	202		224*	107	176 3	314	76/ oz		187	30	317.320	360	242	209	3/8	443	3/9	258	5155
		478 14	4 268	175	69	25	724*	300	111-15	188	700	60 11	118	" 224"	319	#224	1/3	613 335	335	300	203	252	232	206	207	4/43
		204	4 203	193	207	2/9	233	221	I	346	[43	248 7	126	240	0 247	7 267	8	277	317	327	293	248	239	203	209	5827
		29 196	6 183	207	193	208	217	220	216	314	76/	229 2	152	238	_	262 269	187	90	364	255	269	369	233	2/3	207	5878
		27 /76	6 173	158	1/6	101	193	205	125	93	139 2	222 2	255	250	237	769	364	. 293	301	200	24	249	223	207	/93	5305
_]		28 190	6 183	150	22	201	180	193	424	101	193	204 4	447	:: 343	3 235	328	3/6	292	317	300	763	232	413	200	183	6072
		B 178	6 152	145	129	173	Ę	407	1885	<b>8</b>	1 62	162 4 1/	, 881	× 204		1307	35	332	320	333	274	260	227	119	135	4980
$\Box$		1771 12	7 164	118	136	7///	230	178	199	67	201 %	287 3	* Jime	n 154	132	45	3	784	267	78	287	247	220	247	769	5633
		m 270	0 224	226	243	272	204	137		30/ Ehr	<b>♥</b>	1165 11	185	# 330	5412	3	355	326	282	330	368	246	75%	561	क्र	5838
		92/ a	6 158	163	174	312	168	235	204	205	203	123 2	23/ 3	25.265	5 251	290	181	262	303	3/2	289	264	134	207	201	5608
		76/ ∞	4 198	8	193	201	206	213	209	213	198/	212 2	200	× 37%	394	_392	392	35	38%	196	285	249	200	200	194	6145
		-	_	_								~	٦	x	_		_				╝				$\neg$	
3	MCA1 ED	1777			1	Prelimbies han fine me seek	4		A bear							0	( ) Jerrysele sed		Ü	Seak	() Seales, meernalis become		ı	MONTHLY BUM	3	19717
ž	CHECAED BY					, <b>,</b>		1		1						ינגע ויים	La Maniferia parifer	,		. 출정 - 출제 - ^	C> Recard of above for part of the bar	1 1 1 1 1 1 1 1 1 1 1 1 1 1 1 1 1 1 1		MONTHLY HEAR		239
11	PART P.C.	720														# 1 4 C		Po recent of the united property account.		1			7		i	
į	PARCHEO				_											•	1	Derived two STORM	1		casessed to Hann. ! Man.	ł	,			
		-																								$\Big]$

	70	0	ACL	-Mile							м	GHETO				1GS			_			ţ.m	9_F. logisal F	erry, tac	nt Mr Jarti Jogic Styl Joderal Ca St4, C8 &	tas eter	V. VE	AR MOH	TH TLE-
			¥al Seri	intega c	is tenthe orrection	of one. A	nd oce or an applic	rereges fo	e successi iva volu	rive peri	ods of oor	bour be; misum si	UNIVER: pas then	lak THA r midnigh M	t, Hewr	)1 ad	local day	435W	4.T.) io b	<del>1007</del> <u>09</u>	, of the ,	SR.De	_ ne ( ++c				3C 8	5 AI	PA H
c	Q	Į	7	<b>0</b> 1	62	03	04	05	06	67	ost.	00	01	11	12	Z,	13	14	16	16	17	16	19	20	21	22	23	24	BUM
			91	295	295	311_	301	310	317	332	364	371	313	300	266	01	-34/ *	2/2	-492	-116	മറ	287	315	322	290	309	309	303	4967
			92	300	30%	295	330	310	326	343	347	262	217	216	273	05	200	בנב	180	149	145	307	187	261	311	286	269	307	6469
			01	348	30%	3/3	338	330	320	300	3/7	330	323	136	268	0.0	305	291	259	257	279	270	/07	160	239	27/_	287	300	6634
L	Ш	_	٥4	303	3/1	316	330	363	357	38/	249	330	269	160	-147	04	235	300	276	170	27	220	243	277	262	298	306	3/0	6146
L		_	*	313	303	302	328	323	3/3	310	311	320	328	252	282	64	244	237	323	320	311	509	301	294	290	289	287	283	7/73
L		_]	<b>æ</b>	300	299	307	311	307	307	309	308	3/2	327	296	290	04	261	310	324	323	320	317	298	283	273	275	281	288	7226
		_]	97	29/	300	309	317	318	319	380	400	341	482	380	310	67	313	303	300	301	285	283	285	300	299	287	275	274	7652
L			•	281	289	305	300	310	310	309	318	329	327	303	100	<b>98</b>	260	291	316	300	300	297	280	227	242	259	251	218	6722
L	Ц	_	08	249	309	300	317	378	509	519	547*	93 *	65	-/25	24	09	159	121 *	-527*	774	-466	289*	3/9	327	331	307	301	302	3874
L		_	10	298	293	302	310	328	339	386	450	402	171*	4 *	220	10	/33	160	-97	7/	289	305	310	303	287	285	281	293	6103
L_		_	<u>''</u>	<u> 197</u>	339	332	350	386	407	307	311	197	320	293	291	11	251	209	27/	308	247	275	299	303	297	290	290	290	7260
L	Ц	4	12	289	290	298	300	306	310	310	320	320	3/2	312	313	12	316	310	314	303	301	295	296	290	296	288	283	283	7255
<u> </u>		4	11	280	285	292	304	311	3/3	3/2	319	319	319	281	329	13	323	312	319	320	310	3/3	310	305	293	289	264	286	7308
L	}	4	14	3/4	297	353	373	400	504	515	533	422	367	293	210	14	121	81	265	316	320	313	315	313	309	295	293	292	7814
厂		_{	10	289	293	298	298	304	307	3/3	315	322	321	3/9	813	18	27/	300	307	304	307	303	305	303	302	298	285	273	7250
┡		4	н	282	290	309	301	313	310	303	328	320	350	314	-2	14	83	229	321	317	3/2	307	308	297	285	278	274	274	6707
辶		4	33	284	288	293	304	306	303	307	313	3/3	313	316	324	17	3/4	309	3/9	3/3	311	303	299	294	283	273	270	277	7229
$\vdash$		4	18	285	290	196	294	295	299	307	302	307	314	3/9	303	14	3/3	3/0	309	310	3/3	310	302	296	295	287	283	286	7224
$\vdash$		4	_	293	301	3/9	34/	368	413	374	410	337	202	270	221	18	208	57	-(2	185	-2/2	-134	80	209	219	250	321	404	5054
⊢		4	₹	453	440	436	593*	571	649	487	270	146 "	290	3/9	268	20	284	247	222	174	74	31	//	7	48	113	262	351	6746
L	H	$\dashv$	<b>−</b> f	548	420	448	4147	303	101	/7 *	-45	1253	157	178	282	21	150	-475"	-420"	-447	-503	-151*	-74	416	346	323	320	323	/378
⊢		4	_	300	327	305	293	300	319	317	308	240	-34	129	333	22	279	275	167	125	231	288	300	284	297	297	283	308	6279
L		4	-	308	332	300	293	284	303	321	321	309	271.	228	2/2	21	203	260	219	253	123	100	290	291	291	284	283	286	6365
$\vdash$		4	_	292	302	390	373	347	448	5/2°	444	308	244	//2	111	24	106	212	<del>24</del> 1.	299	280	282	298	289	278	279	283	285	7016
<b> </b>		4	$\neg$	290	288	360	388	36	307	325	-	319	3/9	-20	317	25	-28	88	192	279	309	293	272	277	2A3	290	282	280	5745
L		4	$\overline{}$	321	313	440	567	401	595	630	545	287	/03	-65	300	24	338	309	307	317	330	299	294	318	277	235	250	294	8005
$\vdash$	Н	_		312	257	374	544	618	607	517	221	237	165	221	-322	27	221	-/26"	-282	137	123	342	334	315	283	300	333	331	4574
_	<u> </u>	4	20	503	494	10-0	539	395	450	416	-/20	-232	-411	100	229	29	294	345	-/ <i>88</i> *	184	311	3//	240	269	308	297	308	3/0	3618
L		_ļ	一	315	322	329	651"	557	547*	347	309	279	3/2	300	297	2.9	260	211	/99	180	286	289	270	288	289	283	286	279	7705
-	H			277	270	275	280	289	296	303	307	309	340	352	305	30	H43"	-512	-42	250	3/8	263	319	311	292	282	281	276	55/8
	LES	-	31							41	<u> </u>				L.	11	L	l	i		1			<u> </u>		_		<u>i.                                    </u>	
	MA	_	<b>Z</b> Y	7			Interv	ninary bo ral		jase-line	valves;	\$c.l							( ) jater	-	walne of				is becaus km,	•	MONTHL		189016
CH	₽4 €CRE	•	JŁ	P			Bagin	ning.		Velor		Valu	•						host interpolated. <> Record of sheet for or all of hour; if take					d talue is		MONTHL DATES	163		
	ME ME		-77	<b>7</b>															Me record; as no values gives, clayer has each savailable because of far minering part.					a esciono	•4				
$\overline{}$	HCHE	-					1													-	STORM	Manh.	CORVER	ed to Na	خوراة امد		'		
$\vdash$	• •																									-			

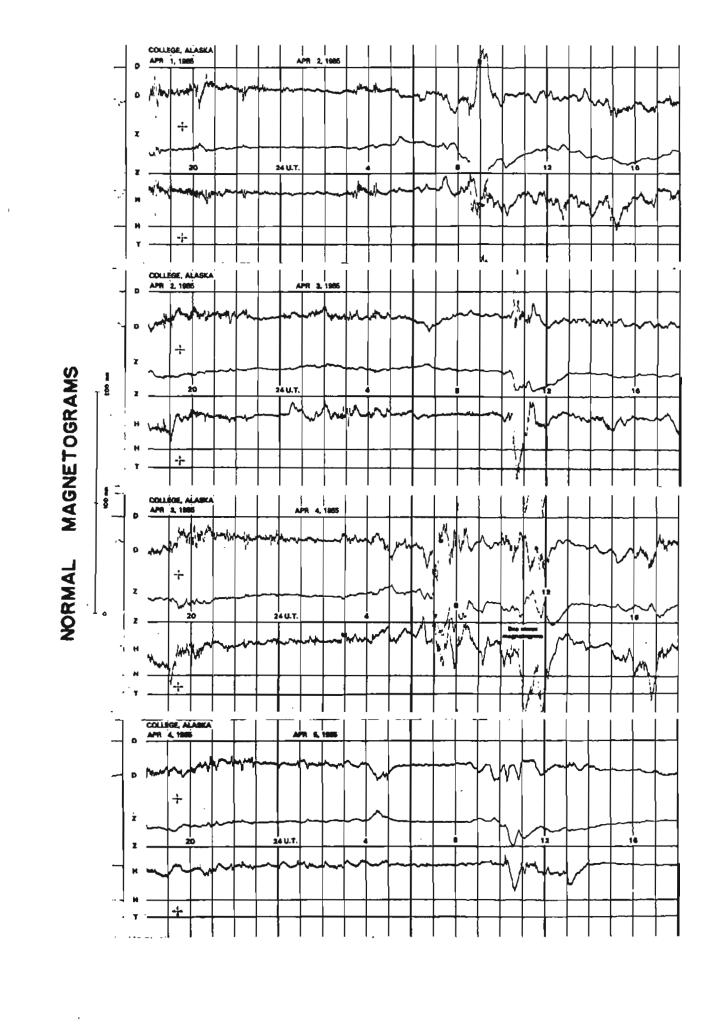
.

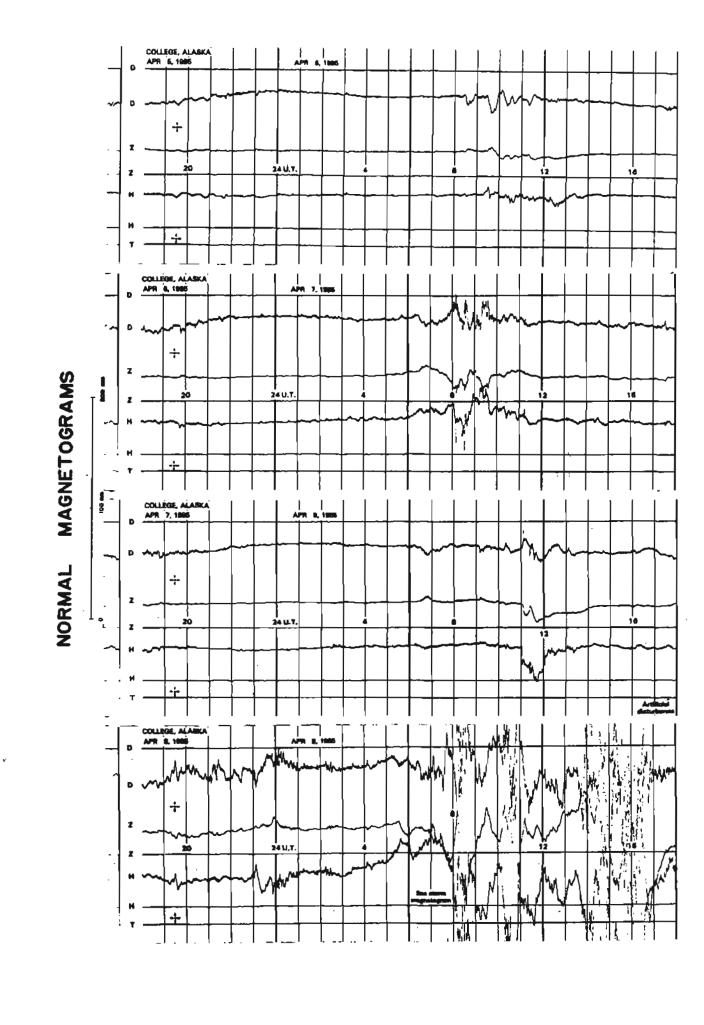
.

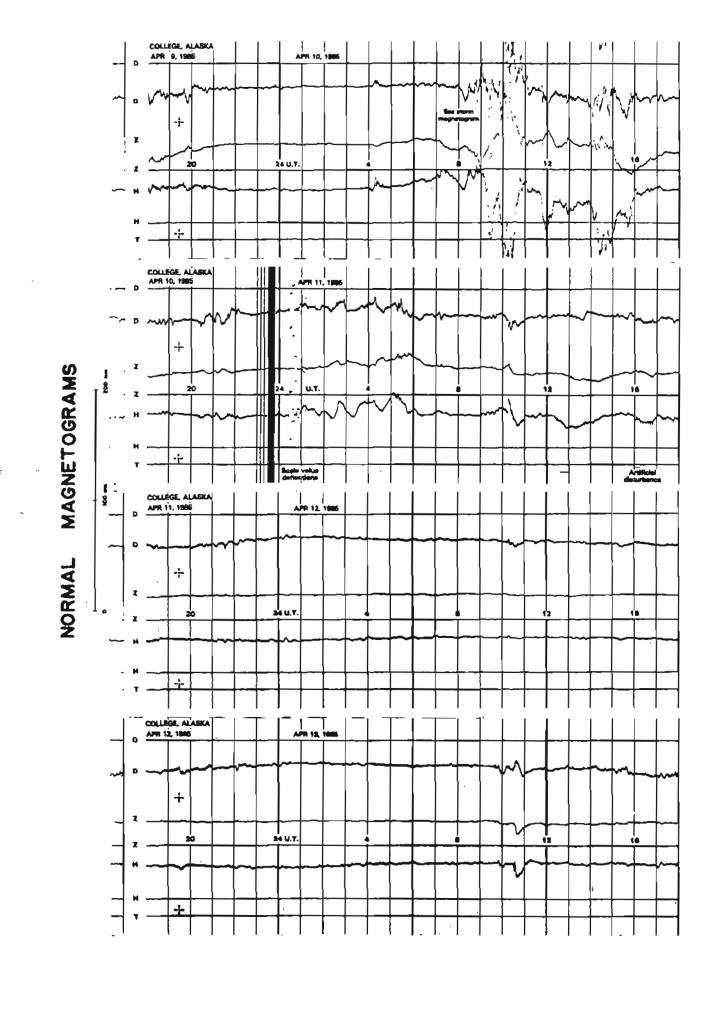
### FORMAT FOR NORMAL & STORM MAGNETOGRAMS (SAMPLE ONLY)

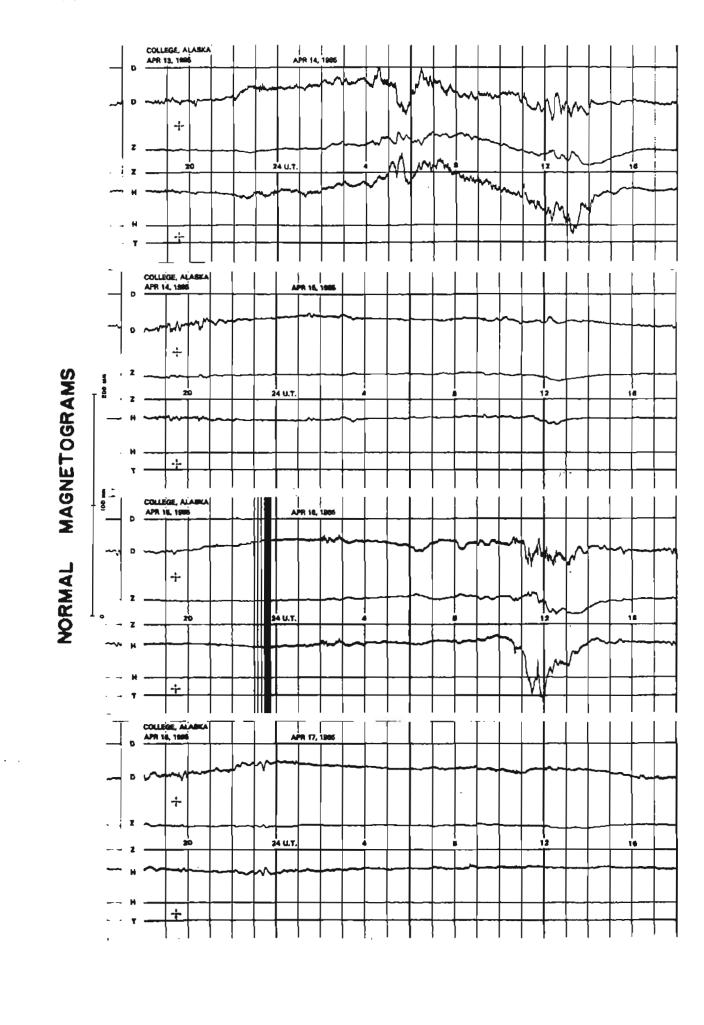


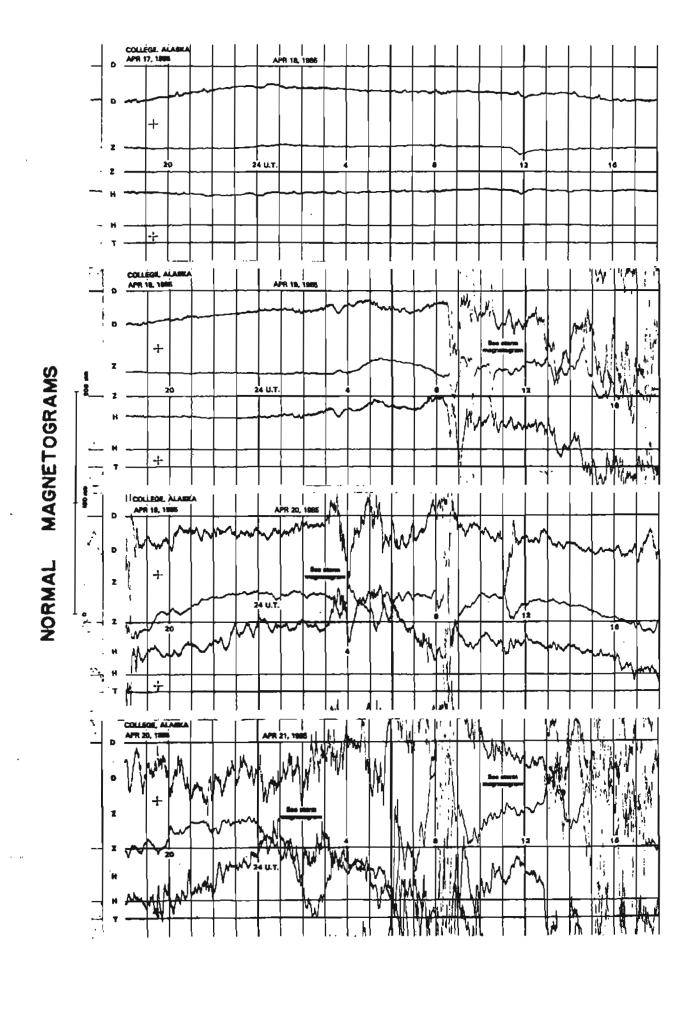
SEE PRELIMINARY CALIBRATION DATA FOR SCALE VALUES & BASELINE VALUES

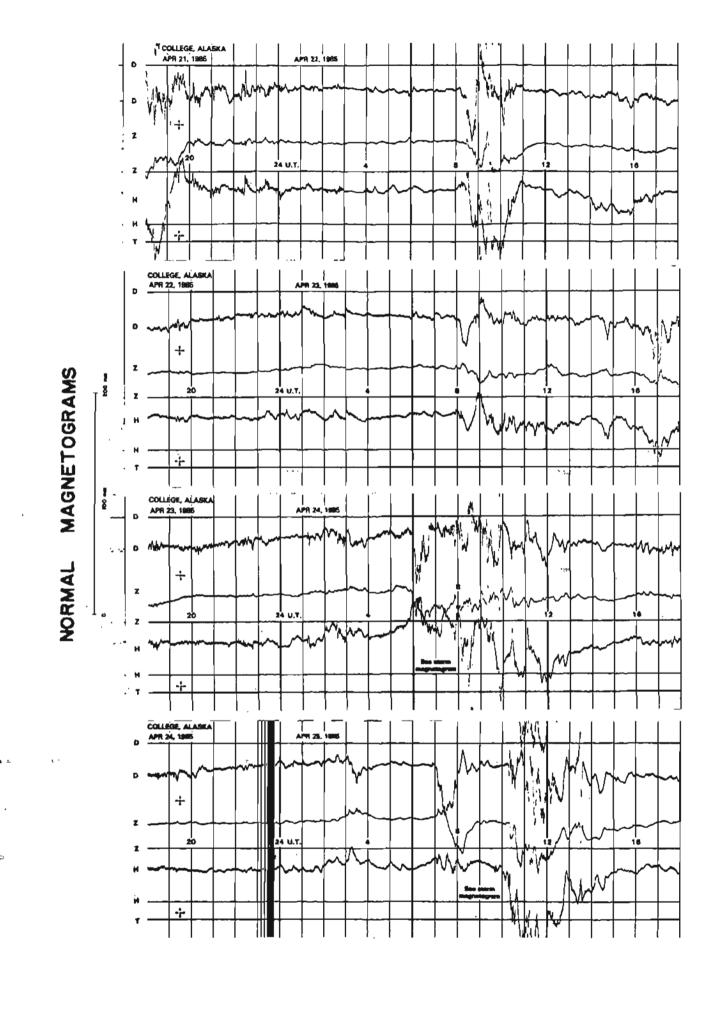


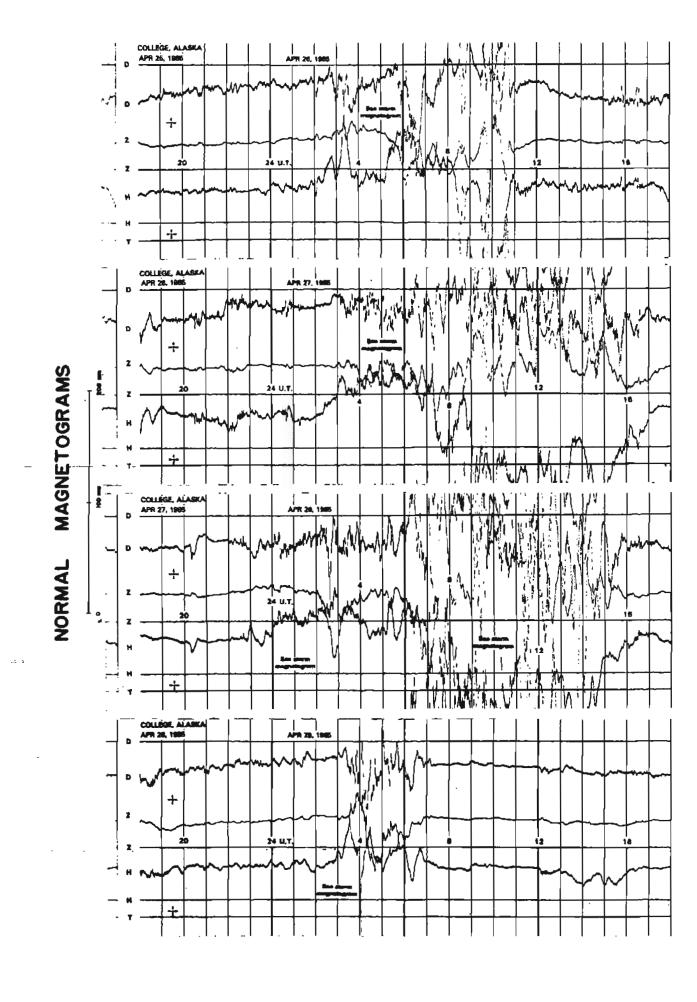


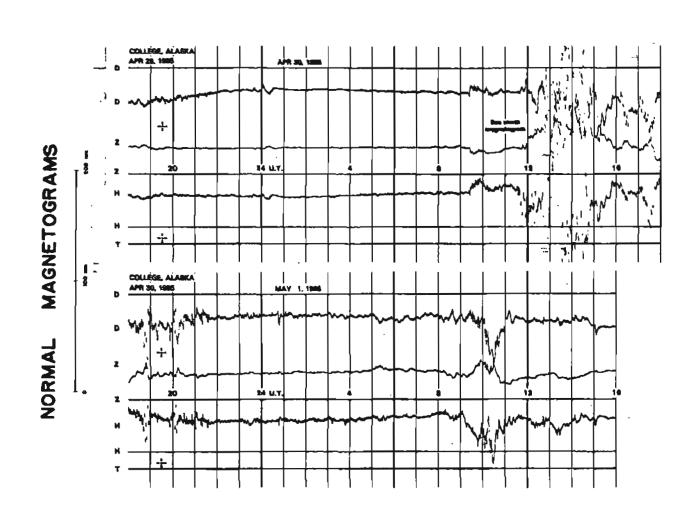


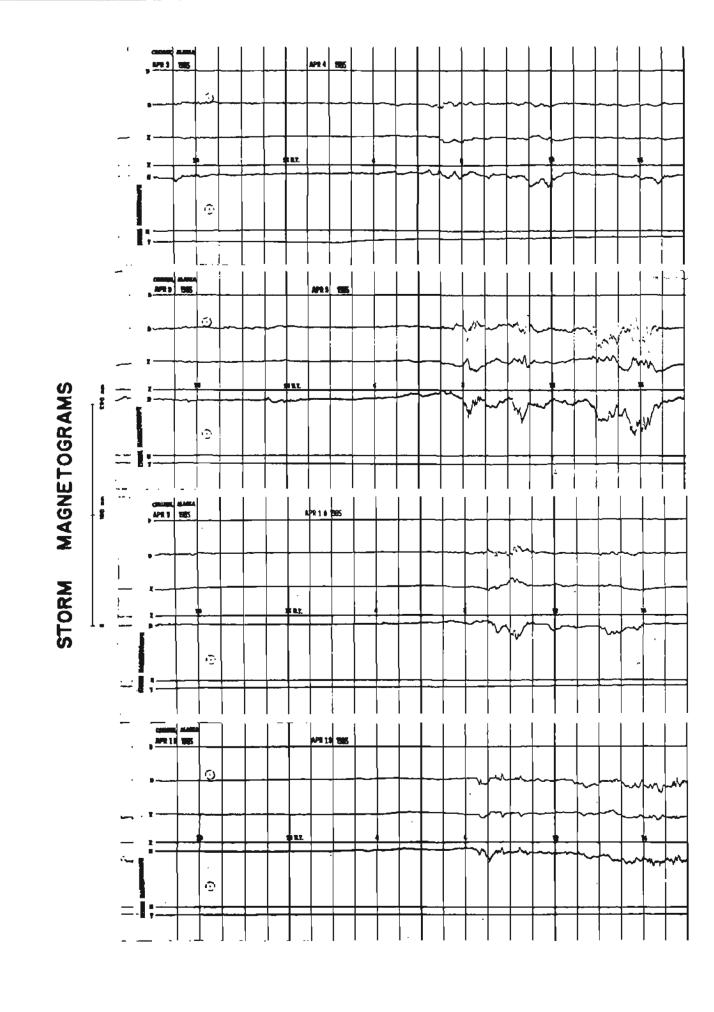


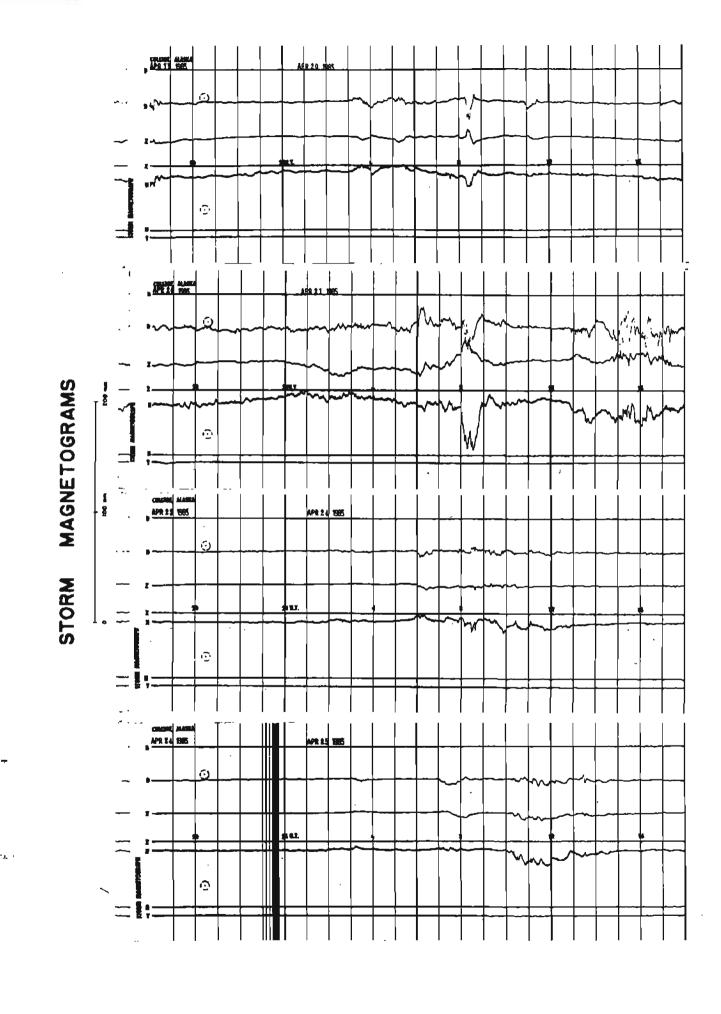


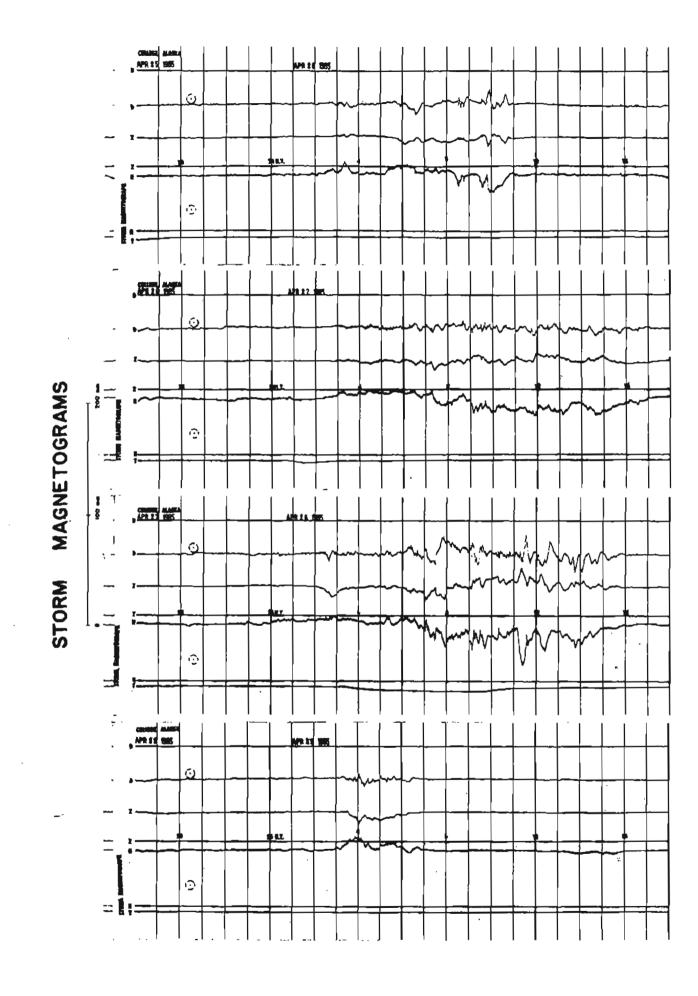












STORM MAGNETOGRAMS